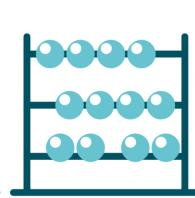
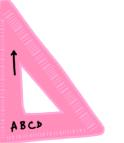
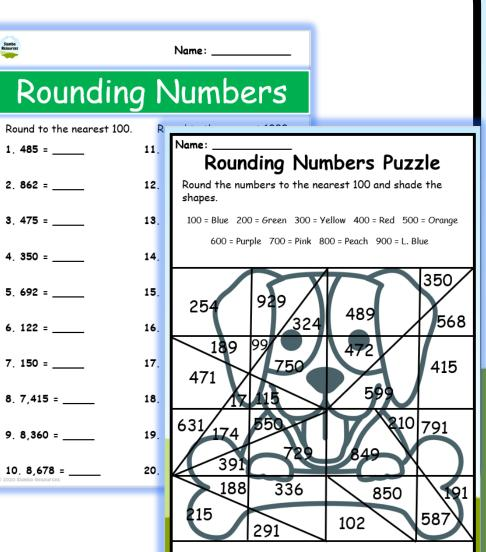


Slambo Resources









Grade 4

Rounding is important to understand. We use rounding in every day situations all the time. Instead of saying something costs \$9.95...we say it costs \$10. Rounding helps us make difficult calculations easier. VIEW

Let's work on rounding to the nearest 10.

72 → 70

If the number is closer to 70, we round down to 70.

74 → 70

79 → 80

 $75 \rightarrow 80$

If the number is closer to 80, we round up to 80.

I DO

If the number is exactly in the middle, 75, we always round up!

I DO

The same concept is applied when rounding to the nearest 100 or 1000. Use this strategy below.

Strategy - Rounding to hearest 100

Step 1: Go to the hundreds place & underline the number. $\underline{374}$

Step 2: Look at the numbers which aren't underlined - 74. Is it closer to 0 or 100? It's closer to 100, so we round up to 400.

$\underline{374} \rightarrow 400$

I DO

<u>Strategy</u> - Rounding to nearest 1000

Step 1: Go to the thousands place & underline the number.

Step 2: Look at the numbers which aren't underlined - 425. Is it closer to 400 or 500? It's closer to 400, so our answer is rounded down to 7,400.

<u>7</u>,425 → <u>7</u>,000

I DO

<u>Strategy</u> - Rounding to nearest 10, 100 or 1000

Sometimes, questions can be tricky and might ask you to round to the nearest 100 with any ber like 8,241. You just need to follow the same strategy.

Step 1: Go to the hundreds place & underline the number. 8,241

Step 2: Look at the numbers to the right which aren't underlined - 41. Is it closer to 200 or 300? It's closer to 200, so our answer is rounded down to 8,200.

8,<u>2</u>41 → 8,200

WE DO

Let's try some together.

Round these numbers to the nearest 100. Preview1. 527 \rightarrow 500

2. 769 → 800

3. 550 → 600

4. 449 → 400

WE DO

Let's try some together.

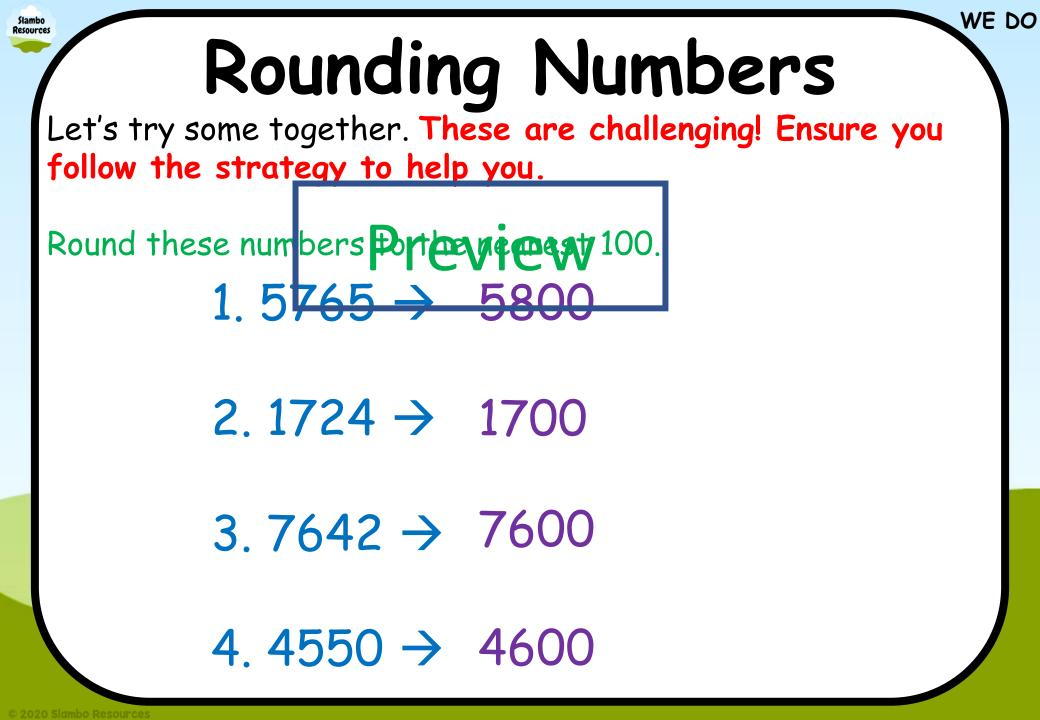
Round these numbers to the nearest 1000. Preview1. 8742 \rightarrow 9000

2. 4500 → 5000

3. 6750 → 7000

4. 8725 → 9000

© 2020 Slambo Resources



Rounding Numbers Have a go yourself! Round to nearest 100 $1.450 \rightarrow 500$ Round to nearest 1000 $1.1200 \rightarrow 1000$ 2.8620 → 8600 2. $4758 \rightarrow 5000$ 3. 5274 \rightarrow 5000 3. 1850 → 1900 4. 6795 → 7000 4.762 → 800

OU DO

© 2020 Slambo Resources

YOU DO

Complete the worksheets below to get some important repetition!

Rame Resource	Name:	Name: Rounding Numbers Puzzle
Roundin	g Numbers	Dound the numbers to the nearest 100 and shade the shapes.
Round to the nearest 100. 1. 485 =	Round to the nearest 1000.	100 = Blue 200 = Gree 300 = Yellow 400 = Red 500 = Orange
2. 862 =	12. 3. 120 =	350
3. 475 =	13. 4,178 =	254 929 324 489 568
4. 350 =	14. 7,985 =	189 99 472 415
5. 692 =	15. 1,241 =	471 599
6. 122 =	16. 8,147 =	631/ ₁₇₄ 550 210 791
7. 150 =	17. 6,358 =	391 720 849
8. 7,415 =	18. 7,500 =	188 336 850 191 215 100 587
9. 8,360 =	19. 2,500 =	291 102 587
10. 8,678 =	20. 1,678 =	

Slambo Resources